

# Durham Regional Police Service Annual Report 2014



### **About DRPS**

The Durham Regional Police Service is the 10th largest municipal police service in Canada, with approximately 1,300 sworn and civilian employees.

We patrol over 2,500 sq. km. east of Toronto and York Region, from the southeast shore of Lake Simcoe to the north shore of Lake Ontario. About 90 per cent of our population (approximately 650,000 people) lives along the north shore of Lake Ontario.

# Cover Images

Image 1: The 30<sup>th</sup> Annual Children's Games were held in Pickering, a milestone celebrating our support of physically- and mentally-challenged young people. See page 14.

Image 2: Chief Designate Paul Martin receives the ceremonial sword of office from Chief Mike Ewles at a special ceremony held at HQ on June 10, 2014. See page 8.

Image 3: Police officers played an important role in responding to and helping evacuate 192 elderly residents from the Fairview Lodge nursing home on Oct. 27, 2014.

Table of Contents	
Message from the Board	4
Message from the Chief	5
Governance	6-7
2014 Highlights	8-16
New Business Plan	17
Regional Overview	18-19
Divisional Results	20-29
Financial Details	30-31
Recognition and Awards	32-35







# Durham Regional Police Service

### Our Vision

To have the safest community for people to live, work and play.

### Our Mission

As Leaders in Community Safety, we work proudly with all members of our community while holding ourselves accountable to improved effectiveness in everything we do. We proactively address future challenges while upholding our values.

# Our Philosophy

We are a problem-solving organization that, in partnership with our community, addresses the root causes of crime, fear of crime and anti-social behaviour.

### Our Values

Every member of the Durham Regional Police Service is committed to providing quality service in partnership with our community. While learning from each other, we will achieve excellence through pride, respect, understanding and ethical behaviour.



# Message from the Board

# Message from the Chair of the Police Services Board

On behalf of the Durham Regional Police Services Board, I am pleased to recognize the accomplishments of our Police Service in the past year.

The year 2014 was marked by significant change at the DRPS. At the Senior Command Level, Chief Ewles retired after spending seven years in the position, and Deputy Burns retired soon after. Chief Ewles will be remembered for his passionate commitment to community outreach and problem-oriented policing, and for ensuring that the DRPS was well equipped with the human, financial and capital resources to fulfill its commitments. Deputy Chief Burns led a significant number of operational and



operational support projects and partnerships on behalf of the DRPS during his 30-year policing career. Both Chief Ewles and Deputy Burns will be remembered fondly.

The Board was exceptionally pleased to welcome long-time DRPS member Paul Martin as its new Chief in the spring of 2014. Following a national search, we were delighted to find the best candidate here within our Police Service. At the end of the year, we also attracted a senior leader from the Toronto Police Service to serve as our Deputy Chief. Chris Fernandes was a police officer in Toronto for 28 years prior to joining our Service and we look forward to his contributions in the years ahead.

Following the municipal election in the fall of 2014, the composition of the Board was also adjusted. Councillor Bobbie Drew and community member Mr. Stindar Lal were appointed to the Board by Regional Council, replacing Mayor John Henry of Oshawa and Mr. Robert Fraser. We would like to thank Mayor Henry and Mr. Fraser for their dedication and contributions to Board deliberations over the last four years and welcome Councillor Drew and Mr. Lal to the Board table.

Change also dominated the operational landscape and the Board is pleased at the ability of the men and women of the DRPS to drive and embrace it. The DRPS welcomed new police officers for the first time in five years, sending 15 recruits to the Ontario Police College in December to replace retiring officers. The launch of the NextGen project, our new interoperable radio communications system, was a significant milestone in the history of the DRPS. A new website was launched and social media practices were expanded to improve how the DRPS interacts with the public. And the Continuous Improvement Program has led to important internal process changes and has been instilled as the foundation of our organizational commitment to provide the citizens of Durham Region with high quality, efficient police services.

The adaptability and innovation demonstrated by members of the DRPS throughout 2014 was exemplary and will help position the organization for continued success.

Roger Anderson

Chair, Durham Regional Police Services Board

# Message from the Chief

With the retirement of Chief Constable Mike Ewles halfway through 2014, I was given the privilege of succeeding him as the Chief of this fine police service.

Mike did an outstanding job as our Chief and I am proud to carry on the major initiatives he began, such as our new approach to finding internal efficiencies, opening up much-needed police facilities and continuing our community outreach efforts.

There are too many important milestones to mention here, but the success of Mike Ewles' tenure will positively impact our service for years to come. From our new common-platform radio system to the opening of the Operations Training Centre, Mike helped improve the lives of our members and the lives of our citizens.

One of the greatest challenges facing policing today is the escalating costs and the ability of municipalities to pay. Through our Continuous Improvement Program, we developed realistic measurement tools that will allow us to review all of our programs and services with an eye to improving our effectiveness and efficiency.



Despite the economic challenges facing policing, I believe the future is bright. We have always been flexible and adaptable as a police service and with the support and guidance of our Police Services Board, we will meet these challenges and continue to deliver excellence in policing.

This excellence is reflected on the following pages. As you scroll through our annual highlights and operation results, feel reassured that we live in one of the safest large communities in Canada, thanks in large part to the outstanding women and men of the Durham Regional Police Service.



Paul Martin Chief of Police



### Meeting the Board's Targets

Significant milestones were achieved in 2014 as the Police Services Board provided the leadership, direction and financial resources required to keep Durham Region communities safe.

Construction continued on two much-needed operational buildings: the new home of East Division and a state-of-the-art Forensic Investigation Facility. Both structures are located on our Clarington Complex lands, on Highway 2 just west of Bowmanville. Steady progress continued throughout the year on both buildings and we remain on target and on budget for openings by the end of 2015. A second Phase, involving two more buildings (a Regional Support Centre and a Centre for Investigative Excellence) will be considered by the Board in 2015.



The new common-platform P25 Phase II radio system, built from scratch in Durham Region, went live in the fall of 2014. For the first time ever, emergency services in Durham Region and support agencies such as roads departments, can talk together on a safe and secure radio channel. This technology and approach has been hailed as a model for other communities by the Canadian Association of Chiefs of Police. The DRPS capital cost was \$17.3 million and the extensive project remained within the contingency period of its three-year planning schedule. The NextGen Radio System is a seven-channel system that includes 27 sites, more than 2,800 users and handles about 44,000 push-to-talk requests a day. In terms of officer safety, the new system improved local coverage on portable radios to 99 per cent.



### Police Services Board

Front row, left to right: Bobbie Drew, Chair Roger Anderson, and Rose Rockbrune.

Back row, left to right: Bill McLean, Randy Wilson, Allan Furlong, and Stindar Lal. The Board gave direction to the Service to conduct a review of all core services to ensure that police programs and services were being delivered in the most cost effective and efficient way. An expert consultant was hired to conduct an Organizational Structure Review in early 2014 as an initial phase in the development of the DRPS Continuous Improvement Program (CIP). The objective of this study was to review administrative and business processes, review all services provided by the police, and to suggest any organizational changes needed to address future challenges.

After extensive consultations, the final report made 10 strategic recommendations for long-term success, set out in three phases: Internal Process Improvements; Alignment and Service Delivery; and Institutionalizing the Intelligence-Led Model.

The Service developed a charter for a Continuous Improvement Program that will regularly review programs and services on a repeating basis. A great deal of work was invested in the CIP in 2014, including the creation of an internal Innovation Box for employees to offer suggestions, the development of a new Performance Management Program and a redesign of the promotional process. Work continued on all areas throughout the calendar year.



Finally, the Board's new 2014-2016 Business Plan was launched after extensive community consultations. The plan is required by provincial legislation and sets the priorities and goals for service delivery over the next three years (see page 17 for more details).



# Change of Command

After seven years as Chief Constable, Mike Ewles retired in 2014 and was replaced by Paul Martin.

A Change of Command ceremony was held at Regional Headquarters on June 10, 2014 as the 50-year-old Whitby resident became the seventh chief in the 40-year history of the Durham Regional Police Service.

Chiefs and dignitaries from across Ontario attended the event, held on the front grounds of the Region of Durham headquarters on Rossland Road East in Whitby.

Surrounded by friends and family, Chief Paul Martin pledged to continue the tradition of strong leadership and fairness established by the chiefs before him.

The Change of Command ceremony is a tradition in policing and provides the members and the community a chance not only to welcome the new chief, but also to say farewell to the retiring one. Mike Ewles was warmly received as he bid members of the DRPS goodbye after 32 years of service. He was given three cheers by the membership as he symbolically departed the dais accompanied by a lone piper.

Under his leadership, the DRPS was able to bring many needed capital projects forward, including a new firing range and Comms/911 centre in Whitby (the Operations Training Centre), a new divisional building in Clarington and a new centre for forensic sciences, also in Clarington.





The longest and most extensive missing person case in DRP history began in the early morning hours of January 13, 2014. A 52-year-old high school teacher named Jeffrey Boucher left his home for a routine morning jog. He never returned.

Hundreds of officers and volunteers began searching in the bitter cold for any trace in the ensuing days. An intensive week-long ground and air search involved Central West Division officers, Incident Command, Auxiliary, Air1, K-9, Homicide and many others. It was a well-organized and thorough approach, led by an experienced search master.

The case created intense media interest, requiring daily press conferences at the command post. National and then international media picked up the story and it was the topic of conversation for weeks and weeks. On March 11th, one of his running shoes was found on the Whitby shoreline. On March 29th a retired DRPS officer walking his dog discovered the body on the shore of Lake Ontario near the Oshawa/Whitby border. Although the medical cause of death was not determined, no foul play was suspected. The family had been provided with some level of closure at last.



### Auto Theft Ring Dismantled

Seven people were arrested and over \$1 million in stolen automobiles were recovered after a joint forces investigation into an auto theft ring operating in Durham Region, York Region and Toronto.

In October 2013, members from the DRPS West Division Property Crimes Unit noticed an increase in the amount of automobile thefts in the region and began investigating. Detectives soon found a connection between two stolen vehicles from Durham Region and a person of interest in a York Regional Police auto fraud and theft investigation.

Teams from both police services began working together and over the following months, discovered a criminal organization. In July 2014, Durham Regional Police and York Regional Police formalized a Joint Force Operation, called Project Lakeland, to dismantle this organized crime ring operating in the Greater Toronto Area.

This crime group included an informal collection of thieves who stole the cars, a licensed car dealer who fraudulently obtained Ministry of Transportation documents, a person responsible for changing the Vehicle Information Number (VIN) on the vehicles to mask their identity and an exporter who shipped the stolen vehicles from Canada to be sold in Africa. The stolen vehicles would be sealed in steel sea containers in the GTA and shipped to Africa via the Ports of Halifax and Montreal.

On December 8th, 2014, seven search warrants were executed – five in Toronto and two in York Region. Seven people were arrested and charged with a total of 46 offences.

As part of this investigation, search warrants were executed at residences and businesses in Toronto and York Region. Police recovered: cocaine (1 gram); heroin (15 grams); \$11,000 in cash; fraudulent personal identification documents; fraudulently obtained documents, fraudulent vehicle identification number plates, a Land Rover, a motorcycle, several computers and cellular phones.

In total, 29 stolen motor vehicles and one motorcycle were recovered, with a value of approximately \$1,119,000. The vehicle models were primarily Toyotas, but also included Land Rovers and Hondas.







# DRP Hosts Major Conference on Family Violence

The two-day conference, titled **Impact of Family Violence: A South Asian Perspective** (FVC 2014), took place May 14 and 15 at Durham College/UOIT. It was organized by the Social Services Network (SSN) and the Durham Regional Police Service was proud to be a major sponsor and co-ordinator of the event.

FVC 2014 is part of a five-year initiative developed to understand the specific nature, systems and complex cultural and family dynamics that pose barriers and challenges to preventing and responding to abuse when it occurs in South Asian families. The conference helped connect the diverse South Asian population with key sectors and mainstream service providers involved in violence prevention and response. Family violence is not unique to South Asian families, but the culture is unique and a multi-partner approach is needed.

Some of the key organizers and supporters of the event were: Michael Bowe & Dr. Naila Butt (co-chairs of the conference); Naushad Hirji, Board Chair of the Social Services Network; Dr. Nawal H. Ammar, Dean and Professor, Faculty of Criminology, Justice and Policing Studies at UOIT; and Dr. Susan Sproul, Dean of the School of Health & Community Services at Durham College. Key organizers from the DRPS included Chief Mike Ewles, Inspector Eva Reti, Sgt. Emmanuel Iheme and PEIC Dean June MacDonald-Jenkins

Aparna Bhattacharyya, Executive Director of Raksha in Atlanta, Georgia, spoke about the barriers South Asian victims must overcome to seek help. She stressed that domestic abuse was not about anger or rage, it was about control and manipulation. She urged victims to reach out for help, either through the police or a social services agency. She also called on local support networks to do more by offering services in multiple languages, and build stronger partnerships with South Asian communities.

Raksha, meaning "protection" in several South Asian languages, is a Georgia-based non-profit organization for the South Asian Community. Raksha's mission is to promote a stronger and healthier South Asian community through confidential support services, education, and advocacy. For more information, visit www.raksha.org.

Over the course of two days, there were more than 20 presenters from various agencies who shared best practices in the field of family violence. In addition to Aparna Bhattacharyya, the other keynote speaker was Dr. Yasmin Jiwani, Professor of Communications Studies at Concordia University in Montreal.

# Roadway Safety

With crimes slowly decreasing across Ontario, one category of concern involves collisions on our roadways. In 2014, we saw an increase in property-damage collisions (up 2.4 per cent) and Criminal Code driving violations increased 17.5 per cent, largely influenced by increased enforcement activities. Impaired Operation incidents were also up by 6.9 per cent, to 857 reported occurrences. Roadway safety is one of only a handful of categories that appears to be increasing, perhaps as a result of an increasing population and more vehicles on the roads.

In order to address this disturbing trend, roadway safety was made a priority in our divisional patrol plans. We also launched a new road safety campaign in 2014 focusing on the "Big Four Killers" on our roadways.

The campaign was aimed at educating drivers about the four main causes of fatal collisions: distracted driving, aggressive driving, impaired driving and not wearing seatbelts.

As part of the media launch, officers from our Traffic Services Branch set up a blitz on the corner of Salem Road and Kingston Road in Ajax that focused on distracted driving. In less than three hours at this intersection, officers issued 22 Provincial Offence Notices (PONs) for distracted driving. Six other PONs were issued for other offences, including not wearing a seatbelt. Officers also stopped one driver who was not only talking on his cellphone while behind the wheel, but he was also driving with a suspended licence!

Offenders were given a ticket for their offence, as well as a flyer that aimed to educate them on the dangers of the "Big Four Killers." The price for distracted driving took a big jump in 2014 when the fine was increased from \$155 to \$280.

The "Big Four Killers" campaign ran throughout 2014 and resulted in hundreds of tickets designed to change the behavior of motorists.



# Chief for a Day

Nine-year-old Victoria Broomer had a day she won't soon forget as she enjoyed serving as our Chief for a Day, winning a community essay contest offered by the Police Appreciation Dinner and Awards Night (PADAN) committee.

Chief Victoria was picked up at Hillsdale Public School and escorted to Regional Headquarters where a Change of Command ceremony took place and she was sworn in as Durham Regional Police Chief for a Day. In the crowded boardroom, Chief Victoria was overwhelmed by the amount of support she received and was excited to get on with her day!

She had a busy day, as she visited various police units including the Forensic Identification Unit, the Central Cellblock, Communications/911 and the Police Education and Innovation Centre. She also had the opportunity to inspect the DRPS motorcycles and Traffic Services vehicles. Chief Victoria had a surprise visit from K-9 Blitz before completing her day with a ride in the police helicopter, Air1.

Victoria also did a wonderful job delivering her winning speech before a sold-out crowd of 600 people at the 12th Annual PADAN dinner, held Oct. 21, 2014.







# 30th Anniversary of our Children's Games

Community members and DRPS officials gathered at the Pickering Recreation Centre in October 2014 to celebrate the 30th Anniversary of the Children's Games.

The games began 30 years ago when DRP officers wanted to provide a day of fun for local children with physical disabilities. The event has continued since that time and has become a favourite event for both families, and DRP officers and civilians.

After the athletes made their grand entrance into the Pickering Rec Centre, Deputy Chief Scott Burns opened the Games with the top male and top female athletes, Joshua and Madison. A ceremonial ribbon cutting took place with the help of: Inspector of West Division, Bruce Townley; President of the DRPA, Randy Henning; Regional Chair and Police Services Board Chair, Roger Anderson; Mayor of Pickering, Dave Ryan and several other local dignitaries. Founding Games Chair, retired DRP Cst. Stew Giffin, was also on hand to celebrate the milestone that started with his vision 30 years ago.

Back in 1985, Cst. Giffin proposed his vision to host an annual sporting event for children, between the ages of six and 16, with various physical disabilities. With the support of local volunteers; Police Chief of the day, Jon Jenkins; and the Mayor of Pickering, Jack Anderson; Cst. Giffin saw his vision come to life. A committee was formed and approached the City of Pickering to utilize the Pickering Recreation Centre as the Game's home. Approval was granted through a unanimous vote and the Recreation Centre is still hosting the annual event 30 years later.

The day-long event involves children participating through the cooperation of Campbell Children's School and Grandview Children's Centre. Each year 50 to 100 kids attend the Games with their guardians to participate in a number of sporting events including basketball, moonball, golf, curling and wheelchair rugby.

The spirit and sportsmanship of all athletes was recognized through the awarding of medals and trophies and they enjoyed a pizza lunch served by DRPS members and local volunteers.



# The Special Investigations Unit



Every year, police officers across Ontario find themselves inevitably in life-threatening or dangerous situations while on duty. From Emotionally Disturbed Person calls to domestic incidents, police officers are trained in how to use various levels of force and how much force is appropriate.

In Ontario, when a person is seriously injured or killed during any police involvement, the Special Investigations Unit must be notified.

In 2014, the SIU invoked their mandate five times in Durham, compared to two times the year before. No major concerns were identified and, in fact, the SIU commented several times about the high level of cooperation and professionalism their investigators received from our police officers.

# Force Seldom Used by the DRPS

The DRP rarely had to use force during thousands of interactions with the public in 2014. In fact, force was used less than one per cent of the time.

With 84,430 calls for service in 2014, Use Of Force options were employed only 211 times (only 0.25 per cent of calls). The previous year, 296 UOF reports were filed.

Of the 84,430 calls, a threat involving a possible weapon occurred 3,710 times. Officers only used force in 4.3 per cent of these weapon calls, compared to 7.6 per cent in 2013. This shows the good judgment of officers and the de-escalation training they receive.

Officers drew their firearms 156 times in 2014 but only discharged a weapon 16 times, all for animal destruction. Conducted Energy Weapons (CEWs), also known by their brand name Taser, were deployed only 26 times, a reduction from the 34 deployments in 2013.



### Public Complaints Remain Low

The total number of public complaints against members of the DRPS stayed relatively the same in 2014.

The DRPS Professional Standards Unit (PSU) report 97 complaints were received in 2014, compared with 95 the year before. In 2014, there were 84,430 calls for service handled by the DRPS, which means the rate of public complaints is very low. Of the 97 complaints, 44 were addressed by the OIPRD and 52 directed to the PSU. The vast majority were found to be unsubstantiated after further review.

The number of public complaints has decreased over the years. For example, in 2010, there were 125 public complaints received. The majority of complaints are quickly resolved or are found to be unsubstantiated or unfounded after initial investigation. In some instances, further follow up is required. If the complaint is found to have merit, the punishment for the officer can range from a verbal reprimand to outright dismissal.

In most police services, the majority of public complaints involve allegations of improper language, rudeness or poor attitude amongst police officers.

### Collision Reporting Centre Saves Officer Time

The Collision Reporting Centre (CRC) located at 650 Rossland Road in Whitby continues to save valuable time for frontline officers.

The CRC processed 6,795 collisions in 2014, saving the equivalent of seven full-time police officers.

Instead of waiting by the side of a road for police to arrive after a non-injury collision, citizens can drive or tow their vehicles to the CRC for immediate service. Since minor "fender bender" collisions are low on the police priority list, some motorists had to wait for hours before officers could arrive. A pilot project in Pickering in 2004 helped change that and was positively received by the public. The regional CRC opening in 2009 has been a great success.

In 2014, the CRC dealt with 11,849 drivers, an average of 33 drivers a day. The DRPS also laid 1,532 charges in the CRC last year, mostly under the Highway Traffic Act. The CRC is operated under a contract by Accident Support Services International Ltd. (ASSIL), a private company that also operates similar facilities in Toronto, Hamilton and Barrie.





# New Business Plan

# Our Community Safety Commitment

Every successful business has a long-term strategic plan and policing is no different. The DRP operates within a three-year planning cycle that guides us in achieving the statutory requirements of the Police Services Act and enhances our service level to a growing community.

After months of consultations and extensive reviews of best practices in policing, the Durham Regional Police Services Board published its new three-year Strategic Business Plan for 2014-2016: Our Community Safety Commitment.

The new Strategic Business Plan is a blueprint for the future of policing and service delivery in Durham Region. The Plan clearly identifies the new philosophy of the police service, its strategic direction and its priorities for the future. It clearly identifies our Continuous Imporovement Program as a central commitment to regularly review all of our programs and services to ensure they are effective and efficient.

The Plan identifies several key priorities:

- Community Presence (enforcing the law and being more visible)
- Community Engagement (leveraging our diversity to provide education, problem solve and reduce crime and fear of crime)
- Community of Our Youth (doing our part to help youth succeed to become our future leaders)
- Professionalism and Accountability (our commitment to maintain or exceed the high standards demanded by our community)
- Measuring Our Effect

Progress on the key objectives in the Business Plan will be regularly checked and adjustments made throughout the three-year cycle.





# Regional Overview

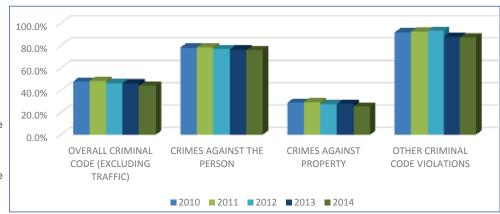


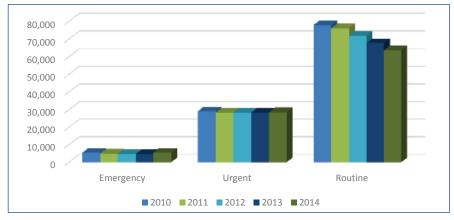
# **Getting Results**

### Operations Clearance Rates for the Region

Current at May 2015. As recorded in the DRPS RMS.

Clearance rate is the number of incidents cleared as a percentage of the number of actual (founded) incidents.





# Calls for Service for the Region

Current at May 2015. As recorded in the DRPS RMS.

Initial Call for Service (excludes calls cancelled by dispatch, follow-up calls and workload call types).

Regional Facts	2010	2011	2012	2013	2014
Population	630,940	636,915	644,910	650,895	656,055
Officers	871	871	871	871	871
Civilians	308	306	306	306	306
Total DRP vehicles	341	374	376	387	386
Total DRP Fleet Kilometres *	9,348,569	9,384,825	9,393,103	8,989,459	8,778,506
*Includes ALL vehicles assigned to	o frontline divis	ions, including	ATVs, trailers,	and snowmobil	es.

Fleet Information	Front-Line Vehicles	Kilometres Driven
North Division	26	933,057
East Division	22	791,672
Central East Division	56	1,337,254
Central West Division	38	1,134,252
West Division	48	1,410,923

REPORTED OR KNOWN VIOLATIONS	2010	2011	2012	2013	2014	5 Year Average	% Change 2014/2013
OTAL CRIMINAL CODE VIOLATIONS (EXCLUDING TRAFFIC)	29 104	27 515	25 116	24 096	23 179	25 802	-3
RIMES AGAINST THE PERSON	5 695	5 606	5 262	5 221	4 687	5 294	-10
Violations Causing Death <sup>1</sup>	9	5	4	6	3	5	-50
Attempting the Commission of a Capital Crime	3		2	3	2	2	-33
Sexual Violations	577		548	547	480	532	-12
Sexual Assault  Luring a Child via Computer	405 12	366 22	377 22	376 23	355 20	376 20	-5 -13
Other Sexual Violations	160	122	149	148	105	137	-29
Assaults	2807	2661	2458	2389	2154	2494	-9
Aggravated Assault Level 3	46	41	40	43	23	39	-46
Assault with Weapon or Causing Bodily Harm Level 2	593	471	459	390	372	457	-4
Assault Level 1	1957	1965 6	1808 6	1802 2	1642	1835 5	-8
Discharge Firearm with Intent Using Firearm/Imitation of Firearm in Commission of Offence	10 25	10	10	23	7	15	-50 -69
Pointing a Firearm	22	19	15	8	5	14	-37
Assault against Peace Public Officer	109	98	86	78	69	88	-11
All Other Assaults	45	51	34	43	35	42	-18
Deprivation of Freedom	66	72	74	64	54	66	-18
Robbery	416		384	346	268	361	-22
Harassing Phone Calls	553	675	595	696	674	639	-3
Utter Threats to Person Criminal Harassment	842 381	790 446	733 410	700 423	621 389	737 410	-1 <sup>-</sup>
All Other Violent Violations	41	53	54	423	42	47	-1
RIMES AGAINST PROPERTY	17 652	16 620	15 293	14 627	14 244	15 687	-
Arson	61	58	58	39	33	50	-1
Break and Enter	1876		1593	1453	1377	1595	-
Motor Vehicle Theft	711	634	475	409	449	536	
Theft From a Motor Vehicle Theft	2960 3814	2545 3798	2507 3341	2308 3542	1988 3599	2462 3619	-1
Shoplifting	1672		1328	1223	1324	1407	
Have Stolen Goods	1267	1325	1098	1079	732	1100	-3
Fraud	1650	1721	1586	1640	1852	1690	1
Mischief	3641	3374	3307	2934	2890	3229	-
THER CRIMINAL CODE VIOLATIONS	5 757	5 289	4 561	4 248	4 248	4 821	
Prostitution Gaming and Betting	241 5	89 5	77 0	100 0	170 2	135 2	7
Offensive Weapons	502		327	327	233	363	-28
Possession of Weapons	424	362	275	275	202	308	-2
All Other Offensive Weapons	78	64	52	52	31	55	-4
Fail to Comply with Conditions	1932	1780	1545	1496	1404	1631	-
Production/Distribution of Child Pornography	40		46	39	49	45	2
Obstruct Public Peace Officer	260	234	193	189	138	203	-2
Breach of Probation  All Other Criminal Code	1048 1735		1042 1357	983 1321	839 1259	1012 1447	-1 -
urrent at May 2015. Includes all reported or known violations recorded in the Df						1447	-
ncludes Murder 1st Degree, Murder 2nd Degree, Manslaughter, Infanticide, Crm							
REPORTED OR KNOWN VIOLATIONS	2010	2011	2012	2013	2014	5 Year	% Change
REPORTED OR KNOWN VIOLATIONS	2010	2011	2012	2013	2014	Average	2014/201
OMBINED DRUGS AND SUBSTANCES ACT	2 461	2 639	2 122	1 936	1 756	2 183	
Possession	1936	2042	1576	1445	1291	1658	-1
Trafficking	396		428	366	391	411	
Importation and Exportation	1	1	3	2	1	2	-5
Production	128		112	119	71	109	-4
Drugs - Produce or Traffic Subst	0	-	3	4	2	2	-5
urrent at May 2015. Includes all reported or known violations recorded in the DR	RPS RIVIS. Aπer in	ivestigation, a re	eported violation	may be deem	ea untounaea.	F Vanu	0/ Chann
ROADWAY SAFETY	2010	2011	2012	2013	2014	5 Year Average	% Chang 2014/201
RIMINAL CODE DRIVING	1 805	1 693	1 638	1 564	1 838	1 708	1
Dangerous Operation	107		118	130	94	113	-2
Flight from Peace Officer	24		26	28	36	26	2
Impaired Operation/Related Violations Other Criminal Code Driving Violations	988 673		909 575	802 593	857 842	899 658	4
Street Racing	13		10	11	9	12	-1
	8 394	7 985	8 320	8 693	8 905	8 459	
OTOR VEHICLE COLLISION - PROPERTY DAMAGE	0 394	7 965	0 320				
OTOR VEHICLE COLLISION – PROPERTY DAMAGE						1 212	
	1 556	1 545	1 657	1 681	1 653	1 618	
OTOR VEHICLE COLLISION – PROPERTY DAMAGE  OTOR VEHICLE COLLISION – INJURY  OTOR VEHICLE COLLISION – FATALITIES (NON-MEDICAL) <sup>1</sup>	1 556	1 545 22	1 657 18	1 681	1 653	1 618	
OTOR VEHICLE COLLISION – INJURY							-2

# West Division

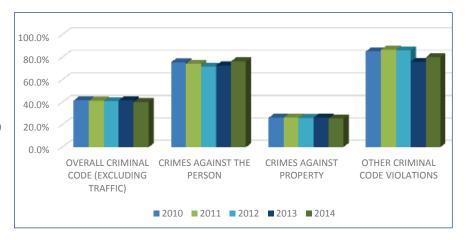


Insp. Bruce Townley led our West Division team, which patrols the communities of Ajax and Pickering. West Division officers work out of our facility at 1710 Kingston Road in Pickering.

# Operations Clearance Rates for West Division

Current at May 2015. As recorded in the DRPS RMS

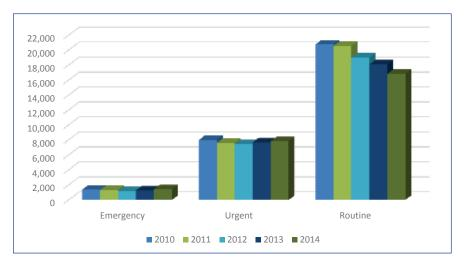
Clearance rate is the number of incidents cleared as a percentage of the number of actual (founded) incidents.



# Calls for Service for West Division

Current at May 2015. As recorded in the DRPS RMS.

Initial Call for Service (excludes calls cancelled by dispatch, follow-up calls and workload call types).



COMMAND TIME PRESON	REPORTED OR KNOWN VIOLATIONS	2010	2011	2012	2013	2014	5 Year Average	% Change 2014/2013
Montrol Causing Date	TOTAL CRIMINAL CODE VIOLATIONS (EXCLUDING TRAFFIC)	7 298	7 453	6 584	6 241	5 991	6 713	-4.0
Alteringring the Commission of Deplet Office   1	CRIMES AGAINST THE PERSON	1 575	1 565	1 428	1 426	1 267	1 452	-11.2
Season Alexander	Violations Causing Death <sup>1</sup>	1	3	0	1	2	1	100.0
Search Assault   Search   Se	, ,							-
Comman   C								
Assaults								
Apparented Assand Level 1 Assand Marwingson Change (Rody Yearn Level 2 Assand Level 1 Assand Lev								
Assaut ell Wespon or Canseng Body Assaut Cere 1	Assaults							
Assault service								
Discharge Freem with Metel   10								
Library Financian Commission of Officese   12   1   3   5   2   6   5-00								-
Assault spanier Peace Public Officer  All Other Assaults  All 6 1 5 7 10 2 8 10 200 Despiration of Treatorn  18 30 22 17 14 20 17.7 Robbery  192 162 163 165 165 165 165 165 165 165 165 165 165	-	13	1	3	5	2	5	-60.0
A CORDA Fassaults	·							
Department of Freedom	-							
Robbery   192   182   183   165   102   179   180   3.3								
Hansaring Phone Calls	•							
Criminal Harasament								
A 20 Inter Violations 16 20 17 13 18 17 2.5.5 CRIMINES AGAINST PROPERTY 474 4 \$10 4257 3 910 396 4355 CRIMINES AGAINST PROPERTY 474 4 \$10 4257 3 910 396 316 313 31.4.3 Break and Einer 455 392 386 316 310 371 2.5.5 Motor Vivelide Trelf 222 222 148 144 179 153 24.3 Their From a Motor Vahicle 787 883 710 587 449 665 2.2.5 Their From a Motor Vahicle 787 883 710 587 449 665 2.2.5 Their 1043 1000 6697 500 0.098 8.7 Shopitting 484 433 404 386 445 380 2.09 Shopitting 484 433 404 386 445 280 526 525 5.6 Shopitting 487 1577 484 526 526 525 5.6 Mischief 496 883 905 774 682 526 525 5.6 Mischief 496 883 905 774 682 526 525 5.6 Mischief 496 883 905 774 682 686 7.5 COTHER CRIMINAL CODE VIOLATIONS 471 577 484 526 506 525 6.6 Mischief 496 883 905 774 682 686 7.5 COTHER CRIMINAL CODE VIOLATIONS 471 577 484 526 506 525 6.6 Mischief 496 883 905 774 682 686 7.5 COTHER CRIMINAL CODE VIOLATIONS 471 577 489 520 506 525 6.6 Mischief 496 883 905 774 682 686 7.5 COTHER CRIMINAL CODE VIOLATIONS 471 577 489 520 506 525 6.6 Mischief All Complex Mischief Shopital Complex M				-		-		
Annon								
Araon 19 19 15 16 7 8 13 14.3 Elevals and Enter 461 392 386 318 310 310 371 4.2 5 Motor Vehicle Therit 222 222 148 144 147 19 133 24.3 Therit From a Motor Vehicle Comment of the Comment of Comment o	All Other Violent Violations	16	20	17	13	18	17	38.5
Brisk and Enter	CRIMES AGAINST PROPERTY	4 744	4 910	4 297	3 910	3 964	4 365	1.4
Motor Vehicle Theft	Arson	19	15	18	7	8	13	14.3
Their From a Motor Vehicle	Break and Enter				318	310		
Theft								
Shoolffing	11 1 1 1 1 1 1 1 1 1 1 1 1 1 1 1 1 1 1 1							
Have Stolen Goods								
Final						-		
Prostitution								
Prostitution	Mischief	966	893	935	746	802	868	7.5
Prostitution	OTHER CRIMINAL CODE VIOLATIONS	979	978	859	905	760	896	-16.0
Gaming and Betting								
Offensive Weapons								185.7
Possession of Weapons   151   127   87   89   66   102   327.1								-41.1
Fail to Comply with Conditions	·							
Production/Distribution of Child Pornography	All Other Offensive Weapons							
Obstruct Public Peace Officer								
Breach of Probation								
All Other Criminal Code    208   252   212   195   169   207   -13.3								
Transmitted   Production   Pr								
REPORTED OR KNOWN VIOLATIONS   2010   2011   2012   2013   2014   S Year Average   2014/2013   2014   201								
COMBINED DRUGS AND SUBSTANCES ACT   621   782   678   556   546   637   1.8	<sup>1</sup> Includes Murder 1st Degree, Murder 2nd Degree, Manslaughter, Infanticide, Crmina	Il Negligence Cau	sing Death, and	Other Related	Offences Caus	ing Death		
Combined Drugs and Substances act   621   782   678   556   546   637   1.88	REPORTED OR KNOWN VIOLATIONS	2010	2011	2012	2013	2014		
Possession   518   635   536   461   429   516   6.9     Trafficking   80   122   109   71   93   95   31.0     Importation and Exportation   0   0   1   0   1   0   1   0     Production   23   25   31   22   23   25   4.5     Drugs - Produce or Traffic Subst   0   0   1   2   0   1   100.0     Current at May 2015. Includes all reported or known violations recorded in the DRPS RMS. After investigation, a reported violation may be deemed unfounded.    ROADWAY SAFETY   2010   2011   2012   2013   2014							Average	2014/2013
Trafficking	COMBINED DRUGS AND SUBSTANCES ACT	621	782	678	556	546	637	-1.8
Importation and Exportation	Possession	518	635	536	461	429	516	-6.9
Production   23   25   31   22   23   25   4.5	Trafficking	80	122	109	71	93	95	31.0
Drugs - Produce or Traffic Subst   O   O   1   2   O   1   -100.0	Importation and Exportation			1				-
Current at May 2015. Includes all reported or known violations recorded in the DRPS RMS. After investigation, a reported violation may be deemed unfounded.    ROADWAY SAFETY   2010   2011   2012   2013   2014   5 Year % Changes 2014/2013								4.5
2010   2011   2012   2013   2014   5 Year Average   % Change 2014/2013   2014   5 Year Average   % Change 2014/2013   2014   2015   2015   2016   2016/2013   2016   2016/2013   2016   2016/2013   2016   2016/2013   2016   2016/2013   2016   2016/2013   2016   2016/2013   2016   2016/2013   2016   2016/2013   2016   2016/2013   2016   2016/2013   2016   2016/2013   2016   2016/2013   2016   2016/2013   2016/20							1	-100.0
CRIMINAL CODE DRIVING  469 487 469 500 598 505 18.9  Dangerous Operation 22 30 24 31 23 26 25.8  Flight from Peace Officer 11 6 6 11 14 10 27.3  Impaired Operation/Related Violations 223 250 263 243 276 251 13.6  Other Criminal Code Driving Violations 210 196 173 212 281 214 32.5  Street Racing 3 3 5 3 6 4 4 4 33.6  MOTOR VEHICLE COLLISION – PROPERTY DAMAGE 2834 2554 2554 2555 2793 2725 2686 22.4  MOTOR VEHICLE COLLISION – FATALITIES (NON-MEDICAL) <sup>1</sup> 4 4 7 4 7 4 7 4 7 4 7 4 7 4 7 4 7 4 7							5 Year	% Change
Dangerous Operation   22   30   24   31   23   26   -25.8	ROADWAY SAFETY	2010	2011	2012	2013	2014		
Dangerous Operation   22   30   24   31   23   26   -25.8	CRIMINAL CODE DRIVING	460	497	460	502	509	505	19 d
Flight from Peace Officer 11 6 6 11 14 10 27.3 Impaired Operation/Related Violations 223 250 263 243 276 251 13.6 Other Criminal Code Driving Violations 210 196 173 212 281 214 32.5 Street Racing 3 3 5 3 6 4 4 4 33.3 MOTOR VEHICLE COLLISION – PROPERTY DAMAGE 2 834 2 554 2 525 2 793 2 725 2 686 -2.4 MOTOR VEHICLE COLLISION – INJURY 474 467 472 490 481 477 -1.8 MOTOR VEHICLE COLLISION – FATALITIES (NON-MEDICAL) <sup>1</sup> 4 4 3 6 2 4 -66.7 HIGHWAY TRAFFIC ACT OFFENCE NOTICES 12 457 12 978 11 861 14 066 12 205 12 713 -13.2 Current at May 2015. Includes all reported or known violations recorded in the DRPS RMS. After investigation, a reported violation may be deemed unfounded.								
Impaired Operation/Related Violations   223   250   263   243   276   251   13.6     Other Criminal Code Driving Violations   210   196   173   212   281   214   32.5     Street Racing   3   5   3   6   4   4   -33.3     MOTOR VEHICLE COLLISION – PROPERTY DAMAGE   2 834   2 554   2 525   2 793   2 725   2 686   -2.4     MOTOR VEHICLE COLLISION – INJURY   474   467   472   490   481   477   -1.8     MOTOR VEHICLE COLLISION – FATALITIES (NON-MEDICAL)   4   4   3   6   2   4   -66.7     HIGHWAY TRAFFIC ACT OFFENCE NOTICES   12 457   12 978   11 861   14 066   12 205   12 713   -13.2     Current at May 2015. Includes all reported or known violations recorded in the DRPS RMS. After investigation, a reported violation may be deemed unfounded.								
Other Criminal Code Driving Violations         210         196         173         212         281         214         32.5           Street Racing         3         5         3         6         4         4         53.3           MOTOR VEHICLE COLLISION – PROPERTY DAMAGE         2 834         2 554         2 525         2 793         2 725         2 686         -2.4           MOTOR VEHICLE COLLISION – INJURY         474         467         472         490         481         477         -1.8           MOTOR VEHICLE COLLISION – FATALITIES (NON-MEDICAL) <sup>1</sup> 4         4         3         6         2         4         -66.7           HIGHWAY TRAFFIC ACT OFFENCE NOTICES         12 457         12 978         11 861         14 066         12 205         12 713         -13.2           Current at May 2015. Includes all reported or known violations recorded in the DRPS RMS. After investigation, a reported violation may be deemed unfounded.								
Street Racing         3         5         3         6         4         4         -33.3           MOTOR VEHICLE COLLISION – PROPERTY DAMAGE         2 834         2 554         2 525         2 793         2 725         2 686         -2.4           MOTOR VEHICLE COLLISION – INJURY         474         467         472         490         481         477         -1.8           MOTOR VEHICLE COLLISION – FATALITIES (NON-MEDICAL) <sup>1</sup> 4         4         3         6         2         4         -66.7           HIGHWAY TRAFFIC ACT OFFENCE NOTICES         12 457         12 978         11 861         14 066         12 205         12 713         -13.2           Current at May 2015. Includes all reported or known violations recorded in the DRPS RMS. After investigation, a reported violation may be deemed unfounded.	process and a second se							
MOTOR VEHICLE COLLISION – PROPERTY DAMAGE         2 834         2 554         2 525         2 793         2 725         2 686         -2.4           MOTOR VEHICLE COLLISION – INJURY         474         467         472         490         481         477         -1.8           MOTOR VEHICLE COLLISION – FATALITIES (NON-MEDICAL) <sup>1</sup> 4         4         3         6         2         4         -66.7           HIGHWAY TRAFFIC ACT OFFENCE NOTICES         12 457         12 978         11 861         14 066         12 205         12 713         -13.2           Current at May 2015. Includes all reported or known violations recorded in the DRPS RMS. After investigation, a reported violation may be deemed unfounded.	-							
MOTOR VEHICLE COLLISION – INJURY  474  467  472  490  481  477  -1.8  MOTOR VEHICLE COLLISION – FATALITIES (NON-MEDICAL) <sup>1</sup> 4  4  3  6  2  4  -66.7  HIGHWAY TRAFFIC ACT OFFENCE NOTICES  12 457  12 978  11 861  14 066  12 205  12 713  -13.2  Current at May 2015. Includes all reported or known violations recorded in the DRPS RMS. After investigation, a reported violation may be deemed unfounded.				2.525	2.702	2.725	2.000	
MOTOR VEHICLE COLLISION – FATALITIES (NON-MEDICAL) <sup>1</sup> 4  4  3  6  2  4  -66.7  HIGHWAY TRAFFIC ACT OFFENCE NOTICES  12 457  12 978  11 861  14 066  12 205  12 713  -13.2  Current at May 2015. Includes all reported or known violations recorded in the DRPS RMS. After investigation, a reported violation may be deemed unfounded.		2 834	2 554	2 525	2 793	2 725	2 686	-2.4
HIGHWAY TRAFFIC ACT OFFENCE NOTICES  12 457  12 978  11 861  14 066  12 205  12 713  -13.2  Current at May 2015. Includes all reported or known violations recorded in the DRPS RMS. After investigation, a reported violation may be deemed unfounded.			467	472	490	481	477	-1.8
HIGHWAY TRAFFIC ACT OFFENCE NOTICES  12 457  12 978  11 861  14 066  12 205  12 713  -13.2  Current at May 2015. Includes all reported or known violations recorded in the DRPS RMS. After investigation, a reported violation may be deemed unfounded.		474	407					
Current at May 2015. Includes all reported or known violations recorded in the DRPS RMS. After investigation, a reported violation may be deemed unfounded.	MOTOR VEHICLE COLLISION – INJURY	474	407	3	_6		4	-66.7
	MOTOR VEHICLE COLLISION – INJURY  MOTOR VEHICLE COLLISION – FATALITIES (NON-MEDICAL) <sup>1</sup>	4	4	3		2	4	
	MOTOR VEHICLE COLLISION – INJURY  MOTOR VEHICLE COLLISION – FATALITIES (NON-MEDICAL) <sup>1</sup> HIGHWAY TRAFFIC ACT OFFENCE NOTICES	4 12 457	4 12 978		14 066		4 12 713	

# Central West Division

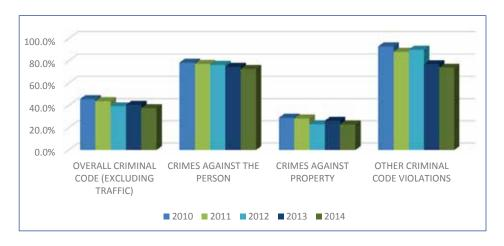


Insp. Dave Saliba led our Central West Division team, which patrols the communities of Whitby and northwest Oshawa. Central West Division officers work out of our facility at 480 Taunton Road East in Whitby.

### Operations Clearance Rates for Central West Division

Current at May 2015. As recorded in the DRPS RMS.

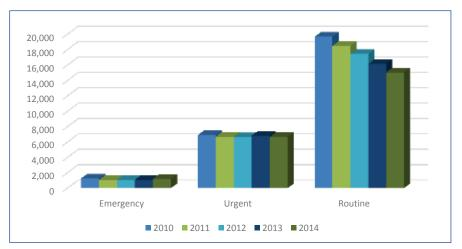
Clearance rate is the number of incidents cleared as a percentage of the number of actual (founded) incidents.



### Calls for Service for Central West Division

Current at May 2015. As recorded in the DRPS RMS.

Initial Call for Service (excludes calls cancelled by dispatch, follow-up calls and workload call types).



CRIMES AGAINST THE PERSON  Violations Causing Death¹ Altempting the Commission of a Capital Crime Sexual Violations Sexual Assault Luring a Child via Computer Other Sexual Violations Assault With Weapon or Causing Bodily Harm Level 2 Assault Level 1 Discharge Firearm with Intent Using Firearm/Initation of Firearm in Commission of Offence Pointing a Firearm Assaults Deprivation of Freedom Robbery Harassing Phone Calls Utter Threats to Person Criminal Harassment All Other Assament All Other Violations CRIMES AGAINST PROPERTY Arson Break and Enter Motor Vehicle Theft Theft From a Motor Vehicle Theft Shopliffing Have Stolen Goods Fraud Mischief OTHER CRIMINAL CODE VIOLATIONS Prostitution	6 850  1 245  2 1 1 122  84 3 355 642 9 9 129 452 1 7 7 4 4 28 8 12 10 72 131 163 87 155 4 482	1 137 89 10 38 619 10 98 479 1 1 1 3 3 19	5 472 1 166 2 0 1125 89 7 7 29 584 9 101 430 1 1 6 27	5 493 1 167 3 2 130 96 8 26 536 12 94 395 0 8 3	4 894  984  0 11 103 73 3 27 410 4 62 327	5 709  1 163  2 1 1 123 86 6 31 558 9 97	-10.9 -15.7 -100.0 -50.0 -20.8 -24.0 -62.5 3.8 -23.5 -66.7
Violations Causing Death¹ Attempting the Commission of a Capital Crime Sexual Violations Sexual Assault Luring a Child via Computer Other Sexual Violations Assaults Aggravated Assault Level 3 Assault with Weapon or Causing Bodily Harm Level 2 Assault Level 1 Discharge Firearm with Intent Using Firearm/Imitation of Firearm in Commission of Offence Pointing a Firearm Assault against Peace Public Officer All Other Assaults Deprivation of Freedom Robbery Harassing Phone Calls Utter Threats to Person Criminal Harassment All Other Violent Violations  CRIMES AGAINST PROPERTY Arson Break and Enter Motor Vehicle Theft Theft From a Motor Vehicle Theft Shoplifting Have Stolen Goods Fraud Mischief  OTHER CRIMINAL CODE VIOLATIONS	2 1 1 122 84 3 3 5 642 9 129 452 1 7 7 4 28 12 10 7 72 131 1633 87 15	1 1 1 1 1 1 1 1 1 1 1 1 1 1 1 1 1 1 1	2 0 125 89 7 29 584 9 101 430 1 1 6	3 2 130 96 8 26 536 12 94 395 0	0 1 103 73 3 27 410 4 62 327 1	2 1 123 86 6 31 558 9	-100.0 -50.0 -20.8 -24.0 -62.5 3.8 -23.5
Attempting the Commission of a Capital Crime  Sexual Violations  Sexual Assault  Luring a Child via Computer Other Sexual Violations  Assaults  Aggravated Assault Level 3  Assault with Weapon or Causing Bodily Harm Level 2  Assault Level 1  Discharge Firearm with Intent  Using Firearm/Imitation of Firearm in Commission of Offence Pointing a Firearm  Assault against Peace Public Officer  All Other Assaults  Deprivation of Freedom  Robbery  Harassing Phone Calls  Utter Threats to Person  Criminal Harassment All Other Violent Violations  CRIMES AGAINST PROPERTY  Arson  Break and Enter  Motor Vehicle Theft Theft From a Motor Vehicle Theft Shoplifting Have Stolen Goods Fraud Mischief  OTHER CRIMINAL CODE VIOLATIONS	1 122 844 3 35 642 9 9 129 452 1 7 4 28 122 10 72 131 1633 87 15	1 137 89 10 38 619 10 98 479 1 1 3 19 8 17	0 125 89 7 29 584 9 101 430 1 1 6	2 130 96 8 26 536 12 94 395 0	1 103 73 3 27 410 4 62 327	1 123 86 6 31 558 9	-50.0 -20.8 -24.0 -62.5 3.8 -23.5
Sexual Violations  Sexual Assault  Luring a Child via Computer  Other Sexual Violations  Assaults  Aggravated Assault Level 3  Assault with Weapon or Causing Bodily Harm Level 2  Assault Level 1  Discharge Firearm with Intent  Using Firearm/Imitation of Firearm in Commission of Offence  Pointing a Firearm  Assault against Peace Public Officer  All Other Assaults  Deprivation of Freedom  Robbery  Harassing Phone Calls  Utter Threats to Person  Criminal Harassment  All Other Violent Violations  CRIMES AGAINST PROPERTY  Arson  Break and Enter  Motor Vehicle Theft  Theft From a Motor Vehicle  Theft  Shoplifting  Have Stolen Goods  Fraud  Mischief  OTHER CRIMINAL CODE VIOLATIONS	122 84 3 3 5 642 9 129 452 1 7 4 28 12 10 72 131 1633 87	137 89 10 38 619 10 98 479 1 1 3 19 8 17	125 89 7 29 584 9 101 430 1 1 6	130 96 8 26 536 12 94 395 0	103 73 3 27 410 4 62 327	123 86 6 31 558 9	-20.8 -24.0 -62.5 3.8 -23.5
Sexual Assault  Luring a Chilid via Computer Other Sexual Violations Assaults Aggravated Assault Level 3 Assault Weapon or Causing Bodily Harm Level 2 Assault Level 1 Discharge Firearm with Intent Using Firearm/Imitation of Firearm in Commission of Offence Pointing a Firearm Assault against Peace Public Officer All Other Assaults Deprivation of Freedom Robbery Harassing Phone Calls Utter Threats to Person Criminal Harassment All Other Violent Violations  CRIMES AGAINST PROPERTY Arson Break and Enter Motor Vehicle Theft Theft From a Motor Vehicle Theft Shoplifting Have Stolen Goods Fraud Mischief OTHER CRIMINAL CODE VIOLATIONS	84 3 35 642 9 129 452 1 7 4 28 12 10 72 131 163 87 15	89 10 38 619 10 98 479 1 1 3 19 8 17	89 7 29 584 9 101 430 1 1 6	96 8 26 536 12 94 395 0	73 3 27 410 4 62 327	86 6 31 558 9 97	-24.0 -62.5 3.8 -23.5
Luring a Child via Computer Other Sexual Violations Assaults Aggravated Assault Level 3 Assault with Weapon or Causing Bodily Harm Level 2 Assault Level 1 Discharge Firearm with Intent Using Firearm/Imitation of Firearm in Commission of Offence Pointing a Firearm Assault against Peace Public Officer All Other Assaults Deprivation of Freedom Robbery Harassing Phone Calls Utter Threats to Person Criminal Harassment All Other Violent Violations  CRIMES AGAINST PROPERTY Arson Break and Enter Motor Vehicle Theft Theft From a Motor Vehicle Theft Shoplifting Have Stolen Goods Fraud Mischief  OTHER CRIMINAL CODE VIOLATIONS	3 35 642 9 9 129 452 1 1 7 4 28 12 10 72 1311 163 87	10 38 619 10 98 479 1 1 3 3 19 8 17	7 29 584 9 101 430 1 1 6	8 26 536 12 94 395 0 8	3 27 410 4 62 327	6 31 558 9 97	-62.5 3.8 -23.5
Other Sexual Violations Assaults Aggravated Assault Level 3 Assault with Weapon or Causing Bodily Harm Level 2 Assault Level 1 Discharge Firearm with Intent Using Firearm/Imitation of Firearm in Commission of Offence Pointing a Firearm Assault against Peace Public Officer All Other Assaults Deprivation of Freedom Robbery Harassing Phone Calls Utter Threats to Person Criminal Harassment All Other Violations  CRIMES AGAINST PROPERTY  Arson Break and Enter Motor Vehicle Theft Theft From a Motor Vehicle Theft Shoplifting Have Stolen Goods Fraud Mischief  OTHER CRIMINAL CODE VIOLATIONS	35 642 9 129 452 1 7 4 28 12 10 72 1311 163 87	38 619 10 98 479 1 1 3 19 8 17	29 584 9 101 430 1 1 6	26 536 12 94 395 0	27 410 4 62 327	31 558 9 97	3.8 -23.5
Assaults  Aggravated Assault Level 3  Assault with Weapon or Causing Bodily Harm Level 2  Assault Level 1  Discharge Firearm with Intent  Using Firearm/Imitation of Firearm in Commission of Offence  Pointing a Firearm  Assault against Peace Public Officer  All Other Assaults  Deprivation of Freedom  Robbery  Harassing Phone Calls  Utter Threats to Person  Criminal Harassment  All Other Violent Violations  CRIMES AGAINST PROPERTY  Arson  Break and Enter  Motor Vehicle Theft  Theft From a Motor Vehicle  Theft  Shoplifting  Have Stolen Goods  Fraud  Mischief  OTHER CRIMINAL CODE VIOLATIONS	642 9 129 452 1 7 4 28 12 10 72 131 163 87	619 10 98 479 1 1 3 19 8 17	9 101 430 1 1 6 27	536 12 94 395 0	410 4 62 327 1	558 9 97	-23.5
Assault with Weapon or Causing Bodily Harm Level 2 Assault Level 1 Discharge Firearm with Intent Using Firearm/Initation of Firearm in Commission of Offence Pointing a Firearm Assault against Peace Public Officer All Other Assaults Deprivation of Freedom Robbery Harassing Phone Calls Utter Threats to Person Criminal Harassment All Other Violent Violations  CRIMES AGAINST PROPERTY  Arson Break and Enter Motor Vehicle Theft Theft From a Motor Vehicle Theft Shoplifting Have Stolen Goods Fraud Mischief  OTHER CRIMINAL CODE VIOLATIONS	129 452 1 7 4 28 12 10 72 131 163 87	98 479 1 1 3 19 8 17	101 430 1 1 6 27	94 395 0 8	62 327 1	97	-66.7
Assault Level 1  Discharge Firearm with Intent  Using Firearm/initation of Firearm in Commission of Offence  Pointing a Firearm  Assault against Peace Public Officer  All Other Assaults Deprivation of Freedom  Robbery  Harassing Phone Calls Utter Threats to Person  Criminal Harassment All Other Violent Violations  CRIMES AGAINST PROPERTY  Arson Break and Enter Motor Vehicle Theft Theft From a Motor Vehicle Theft Shoplifting Have Stolen Goods Fraud Mischief  OTHER CRIMINAL CODE VIOLATIONS	452 1 7 4 28 12 10 72 131 163 87	479 1 1 3 19 8 17 67	430 1 1 6 27	395 0 8	327 1		
Discharge Firearm with Intent  Using Firearm/Initation of Firearm in Commission of Offence Pointing a Firearm  Assault against Peace Public Officer  All Other Assaults  Deprivation of Freedom  Robbery  Harassing Phone Calls  Utter Threats to Person  Criminal Harassment  All Other Violent Violations  CRIMES AGAINST PROPERTY  Arson  Break and Enter  Motor Vehicle Theft  Theft From a Motor Vehicle  Theft Shoplifting  Have Stolen Goods  Fraud  Mischief  OTHER CRIMINAL CODE VIOLATIONS	1 7 4 28 12 10 72 131 163 87	1 1 3 19 8 17 67	1 1 6 27	0 8	1		-34.0
Using Firearm/Imitation of Firearm in Commission of Offence Pointing a Firearm Assault against Peace Public Officer All Other Assaults Deprivation of Freedom Robbery Harassing Phone Calls Utter Threats to Person Criminal Harassment All Other Violent Violations  CRIMES AGAINST PROPERTY  Arson Break and Enter Motor Vehicle Theft Theft From a Motor Vehicle Theft Shoplifting Have Stolen Goods Fraud Mischief  OTHER CRIMINAL CODE VIOLATIONS	7 4 28 12 10 72 131 163 87 15	1 3 19 8 17 67	1 6 27	8		417	-17.2
Pointing a Firearm  Assault against Peace Public Officer  All Other Assaults  Deprivation of Freedom  Robbery  Harassing Phone Calls  Utter Threats to Person  Criminal Harassment  All Other Violent Violations  CRIMES AGAINST PROPERTY  Arson  Break and Enter  Motor Vehicle Theft  Theft From a Motor Vehicle  Theft Shoplifting  Have Stolen Goods  Fraud  Mischief  OTHER CRIMINAL CODE VIOLATIONS	4 28 12 10 72 131 163 87 15	3 19 8 17 67	6 27		0	3	-100.0
Assault against Peace Public Officer  All Other Assaults Deprivation of Freedom Robbery Harassing Phone Calls Utter Threats to Person Criminal Harassment All Other Violent Violations  CRIMES AGAINST PROPERTY  Arson Break and Enter Motor Vehicle Theft Theft From a Motor Vehicle Theft Shoplifting Have Stolen Goods Fraud Mischief  OTHER CRIMINAL CODE VIOLATIONS	28 12 10 72 131 163 87	19 8 17 67	27		1	3	-100.0
All Other Assaults Deprivation of Freedom Robbery Harassing Phone Calls Utter Threats to Person Criminal Harassment All Other Violent Violations  CRIMES AGAINST PROPERTY  Arson Break and Enter Motor Vehicle Theft Theft From a Motor Vehicle Theft Shoplifting Have Stolen Goods Fraud Mischief OTHER CRIMINAL CODE VIOLATIONS	12 10 72 131 163 87	8 17 67	9	17	14	21	-17.6
Robbery Harassing Phone Calls Utter Threats to Person Criminal Harassment All Other Violent Violations CRIMES AGAINST PROPERTY  Arson Break and Enter Motor Vehicle Theft Theft From a Motor Vehicle Theft Shoplifting Have Stolen Goods Fraud Mischief OTHER CRIMINAL CODE VIOLATIONS	72 131 163 87 15	67		7	1	7	-85.7
Harassing Phone Calls Utter Threats to Person Criminal Harassment All Other Violent Violations  CRIMES AGAINST PROPERTY  Arson Break and Enter Motor Vehicle Theft Theft From a Motor Vehicle Theft Shoplifting Have Stolen Goods Fraud Mischief OTHER CRIMINAL CODE VIOLATIONS	131 163 87 15		19	21	13	16	-38.1
Utter Threats to Person Criminal Harassment All Other Violent Violations  CRIMES AGAINST PROPERTY  Arson Break and Enter Motor Vehicle Theft Theft From a Motor Vehicle Theft Shoplifting Have Stolen Goods Fraud Mischief  OTHER CRIMINAL CODE VIOLATIONS	163 87 15	148	60	60	48	61	-20.0
Criminal Harassment All Other Violent Violations  CRIMES AGAINST PROPERTY  Arson Break and Enter Motor Vehicle Theft Theft From a Motor Vehicle Theft Shoplifting Have Stolen Goods Fraud Mischief  OTHER CRIMINAL CODE VIOLATIONS	87 15		131	164	163	147	-0.6
All Other Violent Violations  CRIMES AGAINST PROPERTY  Arson Break and Enter Motor Vehicle Theft Theft From a Motor Vehicle Theft Shoplifting Have Stolen Goods Fraud Mischief  OTHER CRIMINAL CODE VIOLATIONS	15		142	141	142	149	0.7
CRIMES AGAINST PROPERTY  Arson Break and Enter Motor Vehicle Theft Theft From a Motor Vehicle Theft Shoplifting Have Stolen Goods Fraud Mischief OTHER CRIMINAL CODE VIOLATIONS		97	93	96	93	93	-3.1
Arson Break and Enter Motor Vehicle Theft Theft From a Motor Vehicle Theft Shoplifting Have Stolen Goods Fraud Mischief OTHER CRIMINAL CODE VIOLATIONS	4 482	9	10	14	11	12	-21.4
Break and Enter Motor Vehicle Theft Theft From a Motor Vehicle Theft Shoplifting Have Stolen Goods Fraud Mischief OTHER CRIMINAL CODE VIOLATIONS		3 804	3 586	3 596	3 256	3 745	-9.5
Motor Vehicle Theft Theft From a Motor Vehicle Theft Shoplifting Have Stolen Goods Fraud Mischief OTHER CRIMINAL CODE VIOLATIONS	10	12	17	11	6	11	-45.5
Motor Vehicle Theft Theft From a Motor Vehicle Theft Shoplifting Have Stolen Goods Fraud Mischief OTHER CRIMINAL CODE VIOLATIONS	389		361	328	289	356	-11.9
Theft Shoplifting Have Stolen Goods Fraud Mischief OTHER CRIMINAL CODE VIOLATIONS	102	124	89	70	71	91	1.4
Shoplifting Have Stolen Goods Fraud Mischief OTHER CRIMINAL CODE VIOLATIONS	890	663	723	669	500	689	-25.3
Have Stolen Goods Fraud Mischief OTHER CRIMINAL CODE VIOLATIONS	948	877	818	869	907	884	4.4
Fraud Mischief OTHER CRIMINAL CODE VIOLATIONS	409		228	249	290	292	16.5
Mischief OTHER CRIMINAL CODE VIOLATIONS	280	239	208	250	117	219	-53.2
OTHER CRIMINAL CODE VIOLATIONS	440		347	409	446	405	9.0
	1014	812	795	741	630	798	-15.0
Prostitution	1 123	776	720	730	654	801	-10.4
	3	7	2	47	79	28	68.1
Gaming and Betting	1		0	0	0	0	
Offensive Weapons	84	79	70	64	48	69	-25.0
Possession of Weapons	71	69	58	56	39	59	-30.4
All Other Offensive Weapons	13	10	12	8	9	10	12.5
Fail to Comply with Conditions	364	276	284	288	250	292	-13.2
Production/Distribution of Child Pornography	6		7	9	9	9	0.0
Obstruct Public Peace Officer	49		35	36	31	39	-13.9
Breach of Probation	255 361	160 195	153 169	132 154	107	161 202	-18.9
All Other Criminal Code  Current at May 2015. Includes all reported or known violations recorded in the DRPS RM					unfounded	202	-15.6
<sup>1</sup> Includes Murder 1st Degree, Murder 2nd Degree, Manslaughter, Infanticide, Crminal Neg							
						5 Year	% Change
REPORTED OR KNOWN VIOLATIONS	2010	2011	2012	2013	2014	Average	2014/2013
COMBINED DRUGS AND SUBSTANCES ACT	524	442	408	455	361	438	-20.7
Possession	435		316	336	279	345	-17.0
Trafficking	76		85	105	72	81	-31.4
Importation and Exportation	0 13		0	0	9	0 11	-30.8
Drugs - Produce or Traffic Subst	0		0	13	1	0	
Current at May 2015. Includes all reported or known violations recorded in the DRPS RM						Ū	0.0
						5 Year	% Change
ROADWAY SAFETY	2010	2011	2012	2013	2014	Average	2014/2013
CRIMINAL CODE DRIVING	428	200	274	204	433	397	10.0
		389	374	361			19.9
Dangerous Operation	34		29	28	22	28	-21.4
Flight from Peace Officer	3		4	2	9	5	350.0
Impaired Operation/Related Violations	243		211	193	193	207	0.0
Other Criminal Code Driving Violations	143		128	136	206	154	51.5
Street Racing	5		2	2	3	3	50.0
MOTOR VEHICLE COLLISION - PROPERTY DAMAGE	2 018	2 022	2 176	2 260	2 525	2 200	11.7
MOTOR VEHICLE COLLISION – INJURY	353	358	403	400	436	390	9.0
MOTOR VEHICLE COLLISION – FATALITIES (NON-MEDICAL)	5	2	3	6	6	4	0.0
HIGHWAY TRAFFIC ACT OFFENCE NOTICES	9 903						
Current at May 2015. Includes all reported or known violations recorded in the DRPS RM	0 000	8 982	8 918	10 623	11 385	9 962	7.2

# Central East Division

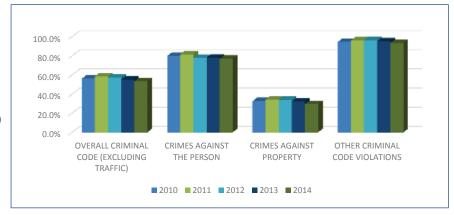


Insp. George Dmytruk led our Central East Division team in 2014, which patrols the communities of Oshawa and the southwestern side of Clarington. Central East Division officers work out of our facility at 77 Centre Street North in downtown Oshawa.

# Operations Clearance Rates for Central East Division

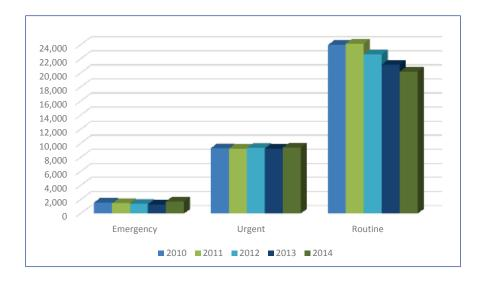
Current at May 2015. As recorded in the DRPS RMS.

Clearance rate is the number of incidents cleared as a percentage of the number of actual (founded) incidents.



### Calls for Service for Central East Division

Current at May 2015. As recorded in the DRPS RMS.



REPORTED OR KNOWN VIOLATIONS	2010	2011	2012	2013	2014	5 Year Average	% Change 2014/2013
TOTAL CRIMINAL CODE VIOLATIONS (EXCLUDING TRAFFIC)	10 515	10 030	9 144	8 646	8 497	9 366	-1.5
CRIMES AGAINST THE PERSON	1 927	1 861	1 830	1 720	1 655	1 799	-3.8
Violations Causing Death <sup>1</sup>	3	0	1	0	0	1	
Attempting the Commission of a Capital Crime	1			0	0	0	
Sexual Violations	192			178	175	177	-1.7
Sexual Assault  Luring a Child via Computer	134		127 3	121 7	128 9	124 6	5.8 28.6
Other Sexual Violations	54	41	54	50	38	47	-24.0
Assaults	1015	962	909	858	803	909	-6.4
Aggravated Assault Level 3	19			19	10	17	-47.4
Assault with Weapon or Causing Bodily Harm Level 2	209 704	177 692	172 663	141 653	139 604	168	-1.4
Assault Level 1 Discharge Firearm with Intent	704			1	004	663 1	-7.5 -100.0
Using Firearm/Imitation of Firearm in Commission of Offence	2			7	3	4	-57.1
Pointing a Firearm	6	4	4	0	3	3	-
Assault against Peace Public Officer	50			21	29	35	38.1
All Other Assaults	23			16	15	18	-6.3
Deprivation of Freedom Robbery	29 127			20 98	19 92	23 109	-5.0 -6.1
Harassing Phone Calls	161			194	210	199	-6.1
Utter Threats to Person	283			237	239	259	0.8
Criminal Harassment	107			121	111	118	-8.3
All Other Violent Violations	9	13	21	14	6	13	-57.1
CRIMES AGAINST PROPERTY	5 505	5 216	4 794	4 632	4 564	4 942	-1.6
Arson	16	13	11	9	10	12	11.1
Break and Enter	641			517	480	553	-7.2
Motor Vehicle Theft	198			118	123	150	4.2
Theft From a Motor Vehicle	851	594	638	649	632	673	-2.6
Theft	1113				1072	1088	0.5
Shoplifting	657			531	497	578	-6.4
Have Stolen Goods Fraud	508 420			430 405	315 524	447 451	-26.7 29.4
Fraud Mischief	1101			906	911	990	0.6
OTHER CRIMINAL CODE VIOLATIONS	3 083	2 953	2 520	2 294	2 278	2 626	-0.7
Prostitution	233			35	44	91	25.7
Gaming and Betting	0			0	2	1	
Offensive Weapons	174 148			103 93	86 76	126 107	-16.5 -18.3
Possession of Weapons All Other Offensive Weapons	26			10	10	107	-10.3
Fail to Comply with Conditions	976			633	671	788	6.0
Production/Distribution of Child Pornography	14	21	23	11	20	18	81.8
Obstruct Public Peace Officer	127			68	64	86	-5.9
Breach of Probation	540			592	531	617	-10.3
All Other Criminal Code  Current at May 2015. Includes all reported or known violations recorded in the DI	1019			852	860	899	0.9
<sup>1</sup> Includes Murder 1st Degree, Murder 2nd Degree, Manslaughter, Infanticide, Crn							
						5 Year	% Change
REPORTED OR KNOWN VIOLATIONS	2010	2011	2012	2013	2014	Average	2014/2013
COMBINED DRUGS AND SUBSTANCES ACT	906	929	643	571	495	709	-13.3
December	706	733	481	419	365	541	-12.9
Possession Trafficking	171	177	133	125	119	145	-12.8
Importation and Exportation	1	0			0	1	1.0
Production	28			27	11	22	-59.3
Drugs - Produce or Traffic Subst	0					0	
Current at May 2015. Includes all reported or known violations recorded in the DI	RPS RMS. After inve	estigation, a rep	orted violation i	may be deemed	unfounded.		
ROADWAY SAFETY	2010	2011	2012	2013	2014	5 Year Average	% Change 2014/2013
						_	
CRIMINAL CODE DRIVING	520	447	431	423	459	456	8.8
Dangerous Operation	29	28	30	28	28	29	0.0
Flight from Peace Officer	4	. 3	7	9	10	7	11.1
Impaired Operation/Related Violations	304					247	-1.4
Other Criminal Code Driving Violations	180				207	171	22.5
Street Racing	3	3	4	1	1	2	0.0
MOTOR VEHICLE COLLISION - PROPERTY DAMAGE	1 992	1 939	2 070	2 201	2 211	2 083	0.8
	355	384	435	437	389	400	-11.
MOTOR VEHICLE COLLISION - INJURY							100.0
MOTOR VEHICLE COLLISION - INJURY  MOTOR VEHICLE COLLISION - FATALITIES (NON-MEDICAL) <sup>1</sup>	6	5	4	2	4	4	
MOTOR VEHICLE COLLISION - INJURY  MOTOR VEHICLE COLLISION - FATALITIES (NON-MEDICAL)	6	5	4	2	4	4	100.0
MOTOR VEHICLE COLLISION - FATALITIES (NON-MEDICAL)	9 601		· ·	12 940	11 631	10 280	
	9 601	8 805	8 425	12 940		10 280	-10.1

# East Division

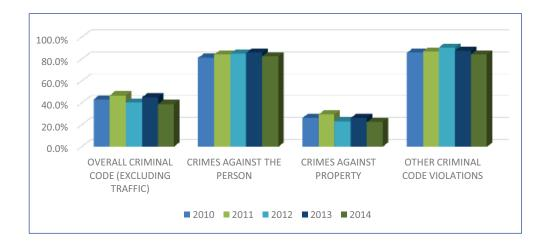


Insp. Rolf Kluem led our East Division team, which patrols the communities of Clarington and southeast Scugog Township. East Division officers work out of our facility at 1998 Regional Road 57 just west of Bowmanville.

# Operations Clearance Rates for East Division

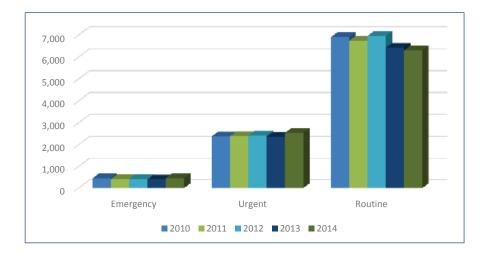
Current at May 2015. As recorded in the DRPS RMS.

Clearance rate is the number of incidents cleared as a percentage of the number of actual (founded) incidents.



### Calls for Service for East Division

Current at May 2015. As recorded in the DRPS RMS.



REPORTED OR KNOWN VIOLATIONS	2010	2011	2012	2013	2014	5 Year Average	% Change 2014/2013
TOTAL CRIMINAL CODE VIOLATIONS (EXCLUDING TRAFFIC)	2 158	2 131	1 969	2 071	1 916	2 049	-7.5
CRIMES AGAINST THE PERSON	485	472	433	492	417	460	-15.2
Violations Causing Death <sup>1</sup>	0	0	0	1	0	0	-100.0
Attempting the Commission of a Capital Crime	0	0	0	1	0	0	-100.0
Sexual Violations Sexual Assault	50 35	45 33	60 33	53 31	34 27	48 32	-35.8 -12.9
Luring a Child via Computer	2	2	6	4	27	32	-12.9
Other Sexual Violations	13	10	21	18	5	13	-72.2
Assaults	220	213	171	241	199	209	-17.4
Aggravated Assault Level 3	3	1	0	3	1	2	-66.7
Assault with Weapon or Causing Bodily Harm Level 2 Assault Level 1	46 169	29 173	39 126	37 181	33 157	37 161	-10.8 -13.3
Discharge Firearm with Intent	0	0	0	0	0	0	-10.0
Using Firearm/Imitation of Firearm in Commission of Offence	1	1	0	1	1	1	0.0
Pointing a Firearm	1	1	0	1	0	1	-100.0
Assault against Peace Public Officer	0	5	2	13	3	5	-76.9
All Other Assaults Deprivation of Freedom	0	3	4 5	5 4	4 5	3 4	-20.0 25.0
Robbery	18	8	18	14	13	14	-7.1
Harassing Phone Calls	51	59	50	62	56	56	-9.7
Utter Threats to Person	101	83	66	77	62	78	-19.5
Criminal Harassment	41	58	60	37	43	48	16.2
All Other Violent Violations	0	3	3	2	5	3	150.0
CRIMES AGAINST PROPERTY	1 392	1 344	1 323	1 293	1 299	1 330	0.5
Arson	8	15	9	6	6	9	0.0
Break and Enter	192	186	153	157	167	171	6.4
Motor Vehicle Theft	68	44	41	33	32	44	-3.0
Theft From a Motor Vehicle	252	185	198	192	211	208	9.9
Theft	326	349	311	356	313	331	-12.1
Shoplifting	69	90	87	60	70	75	16.7
Have Stolen Goods Fraud	81 122	69 109	62 124	54 139	35 162	60 131	-35.2 16.5
Mischief	274	297	338	296	303	302	2.4
OTHER CRIMINAL CODE VIOLATIONS	281	315	213	286	200	259	-30.1
Prostitution	0	1	0	1	4	1	
Gaming and Betting	0	0	0	0	0	0	
Offensive Weapons  Possession of Weapons	34 29	28 19	18 13	25 21	22 20	25 20	-12.0 -4.8
All Other Offensive Weapons	5	9	5	4	20	5	-50.0
Fail to Comply with Conditions	111	124	76	118	77	101	-34.7
Production/Distribution of Child Pornography	6	3	1	6	5	4	-16.7
Obstruct Public Peace Officer	12	7	6	12	6	9	-50.0
Breach of Probation	48	64	41	64	44	52	-31.3
All Other Criminal Code	70	88	71	60	42	66	-30.0
Current at May 2015. Includes all reported or known violations recorded in the DRF 1 Includes Murder 1st Degree, Murder 2nd Degree, Manslaughter, Infanticide, Crmin							
						5 Year	% Change
REPORTED OR KNOWN VIOLATIONS	2010	2011	2012	2013	2014	Average	2014/2013
COMBINED DRUGS AND SUBSTANCES ACT	181	168	154	141	121	153	-14.2
Possession Trafficking	130	122	108	90	86	107	-4.4
I ramicking Importation and Exportation	27 0	25 0	28 0	24 2	21 0	25 0	-12.5 -100.0
Production Production	24	20	18	24	13	20	-45.8
Drugs - Produce or Traffic Subst	0	1	0	1	1	1	0.0
Current at May 2015. Includes all reported or known violations recorded in the DRF	PS RMS. After inve	stigation, a rep	orted violation n	nay be deemed	unfounded.		
			2010	2212	2014	5 Year	% Change 2014/2013
ROADWAY SAFETY	2010	2011	2012	2013	2014		
ROADWAY SAFETY						Average	
	2010	2011	150	113	151	Average 142	
ROADWAY SAFETY							33.6
ROADWAY SAFETY  CRIMINAL CODE DRIVING  Dangerous Operation Flight from Peace Officer	149 9 2	<b>147</b> 14 0	150 14 2	113 9 2	<b>151</b> 5	142 10 1	33.6 -44.4 -50.0
ROADWAY SAFETY  CRIMINAL CODE DRIVING  Dangerous Operation Flight from Peace Officer Impaired Operation/Related Violations	149 9 2 77	<b>147</b> 14 0 87	150 14 2 72	113 9 2 73	151 5 1 81	142 10 1 78	-44.4 -50.0 11.0
ROADWAY SAFETY  CRIMINAL CODE DRIVING  Dangerous Operation Flight from Peace Officer Impaired Operation/Related Violations Other Criminal Code Driving Violations	149 9 2 77 59	147 14 0 87 44	150 14 2 72 62	113 9 2 73 28	151 5 1 81 64	142 10 1 78 51	33.6 -44.4 -50.0 11.0 128.6
ROADWAY SAFETY  CRIMINAL CODE DRIVING  Dangerous Operation Flight from Peace Officer Impaired Operation/Related Violations Other Criminal Code Driving Violations Street Racing	149 9 2 77 59 2	147 14 0 87 44 2	150 14 2 72 62 0	113 9 2 73 28 1	151 5 1 81 64 0	142 10 1 78 51	33.6 -44.4 -50.0 11.0 128.6 -100.0
ROADWAY SAFETY  CRIMINAL CODE DRIVING  Dangerous Operation Flight from Peace Officer Impaired Operation/Related Violations Other Criminal Code Driving Violations	149 9 2 77 59	147 14 0 87 44	150 14 2 72 62	113 9 2 73 28	151 5 1 81 64	142 10 1 78 51	-44.e -50.0 11.0 128.6 -100.0
ROADWAY SAFETY  CRIMINAL CODE DRIVING  Dangerous Operation Flight from Peace Officer Impaired Operation/Related Violations Other Criminal Code Driving Violations Street Racing	149 9 2 77 59 2	147 14 0 87 44 2	150 14 2 72 62 0	113 9 2 73 28 1	151 5 1 81 64 0	142 10 1 78 51	33.6 -44.2 -50.6 11.0 128.6 -100.0
ROADWAY SAFETY  CRIMINAL CODE DRIVING  Dangerous Operation Flight from Peace Officer Impaired Operation/Related Violations Other Criminal Code Driving Violations Street Racing  MOTOR VEHICLE COLLISION – PROPERTY DAMAGE	149 9 2 77 59 2	147 14 0 87 44 2	150 14 2 72 62 0	113 9 2 73 28 1	151 5 1 81 64 0	142 10 1 78 51 1	33.4 -44.4 -50.1 11.4 128.4 -100.4 16.4
ROADWAY SAFETY  CRIMINAL CODE DRIVING  Dangerous Operation Flight from Peace Officer Impaired Operation/Related Violations Other Criminal Code Driving Violations Street Racing  MOTOR VEHICLE COLLISION – PROPERTY DAMAGE  MOTOR VEHICLE COLLISION – INJURY  MOTOR VEHICLE COLLISION – FATALITIES (NON-MEDICAL) <sup>1</sup>	149 9 2 777 59 2 512 122	147 14 0 87 44 2 541 134	150 14 2 72 62 0 565 137	113 9 2 73 28 1 543 139	151 5 1 81 64 0 634 136	142 10 1 78 51 1 559 134	33.0 -44.4 -50.0 11.0 128.6 -100.0 16.8 -2.2
ROADWAY SAFETY  CRIMINAL CODE DRIVING  Dangerous Operation Flight from Peace Officer Impaired Operation/Related Violations Other Criminal Code Driving Violations Street Racing  MOTOR VEHICLE COLLISION – PROPERTY DAMAGE	149 9 2 777 59 2 512 122 6	147 14 0 87 44 2 541 134 3	150 14 2 72 62 0 565 137 2	113 9 2 73 28 1 543 139 3	151 5 1 81 64 0 634 136 3	142 10 1 78 51 1	33.6 -44.4 -50.0 11.0 128.6 -100.0 16.8 -2.2

# North Division



Insp. Mitch Colling led our North Division team, which patrols the communities of Scugog Township, Uxbridge Township and Brock Township. North Division officers work out of our facility at 15765 Hwy. 12 north of Manchester.

### Operations Clearance Rates for North Division

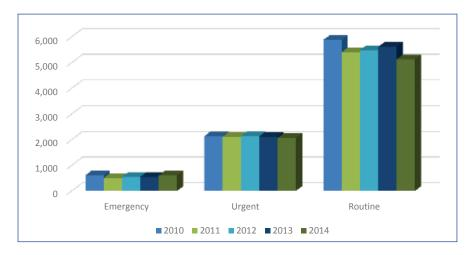
Current at May 2015. As recorded in the DRPS RMS.

Clearance rate is the number of incidents cleared as a percentage of the number of actual (founded) incidents.



# Calls for Service for North Division

Current at May 2015. As recorded in the DRPS RMS.



REPORTED OR KNOWN VIOLATIONS	2010	2011	2012	2013	2014	5 Year Average	% Change 2014/2013
OTAL CRIMINAL CODE VIOLATIONS (EXCLUDING TRAFFIC)	1 851	1 587	1 598	1 517	1 397	1 590	-7.
RIMES AGAINST THE PERSON	372	358	322	348	300	340	-13.
Violations Causing Death <sup>1</sup>	3	1	1	1	1	1	0.
Attempting the Commission of a Capital Crime	0	0	0	0	0	0	0.
Sexual Violations	44	42	36	35	34	38	-2.
Sexual Assault	30	35	28	19	25	27	31.0
Luring a Child via Computer	0	2	0	2	1	1	-50.0
Other Sexual Violations	14	5	8	14	8	10	-42.
Assaults	172	167	153	154	138	157	-10.
Aggravated Assault Level 3	2	1	1	3	2	2	-33.
Assault with Weapon or Causing Bodily Harm Level 2	34	30	22	24	23	27	-4.:
Assault Level 1	131	128 1	124 0	113	107	121 0	-5.3 -100.0
Discharge Firearm with Intent Using Firearm/Imitation of Firearm in Commission of Offence	2	1	1	2	1	1	-50.0
Pointing a Firearm	0	1	0	2	0	1	-100.0
Assault against Peace Public Officer	1	2	4	4	4	3	0.0
All Other Assaults	2	3	1	5	1	2	-80.0
Deprivation of Freedom	2	3	1	2	3	2	50.0
Robbery	1	6	6	6	9	6	50.
Harassing Phone Calls	48	56	39	66	45	51	-31.
Utter Threats to Person	67	51	54	53	39	53	-26.
Criminal Harassment	34	24	29	27	29	29	7.
All Other Violent Violations	1	8	3	4	2	4	-50.
RIMES AGAINST PROPERTY	1 264	1 057	1 090	996	964	1 074	-3.
Arson	6	3	3	5	3	4	-40.
Break and Enter	198	131	113	130	121	139	-6.
Motor Vehicle Theft	107	59	45	39	33	57	-15.
Theft From a Motor Vehicle	148	151	214	172	165	170	-4.
Theft	320	265	250	282	261	276	-7.
Shoplifting Have Stolen Goods	49	15	26	14	18	24	28.
Fraud	79 107	56 111	52 121	34 90	44 94	53 105	29. 4.
Mischief	250	266	266	230	225	247	-2.
	250	200		230		247	-2.
THER CRIMINAL CODE VIOLATIONS	215	172	186	173	133	176	-23.
Prostitution	0	0	2	1	1	1	0.
Gaming and Betting	0	0	0	0	0	0	
Offensive Weapons	28	17	17	22	9	19	-59.
Possession of Weapons	19	16	16	13	8	14	-38.
All Other Offensive Weapons	9	1	1	9	1	4	-88.
Fail to Comply with Conditions	82	61	68	65	63	68	-3.
Production/Distribution of Child Pornography	4	4	4	1	1	3	0.
Obstruct Public Peace Officer	3	6	8	9	4	6	-55.
Breach of Probation	41	31	27	30	22	30	-26.
All Other Criminal Code	57	53	60	45	33	50	-26.
urrent at May 2015. Includes all reported or known violations recorded in the DRPS							
ncludes Murder 1st Degree, Murder 2nd Degree, Manslaughter, Infanticide, Crminal	Negligence Caus	sing Death, and	Other Related (	Offences Causir	ig Death		
REPORTED OR KNOWN VIOLATIONS	2010	2011	2012	2013	2014	5 Year	% Change 2014/2013
						Average	2014/2013
OMBINED DRUGS AND SUBSTANCES ACT	144	195	143	152	115	150	-24.
Possession	98	140	92	101	89	104	-11.
Trafficking	13	22	26	26	11	20	-57.
Importation and Exportation	0	0	0	0	0	0	
Production	33	33	25	25	15	26	-40.
urrent at May 2015. Includes all reported or known violations recorded in the DRPS	RMS. After inves	stigation, a repo	rted violation m	ay be deemed ι	ınfounded.		
ROADWAY SAFETY						5 Year	% Change
RUADWAY SAFETY	2010	2011	2012	2013	2014	Average	2014/2013
RIMINAL CODE DRIVING	151	151	159	126	145	146	15.
MINIMAL GODE DIVIVING	191	151	159	126	145	146	15.
Dangerous Operation	10	13	19	27	11	16	-59.
Flight from Peace Officer	3	3	3	3	1	3	-66.
Impaired Operation/Related Violations	81	92	97	62	80	82	29.
Other Criminal Code Driving Violations	57	43	39	33	52	45	57.
Street Racing	0	0	1	1	1	1	0.
OTOR VEHICLE COLLISION – PROPERTY DAMAGE	630	624	632	695	638	644	-8.
OTOR VEHICLE COLLISION - INJURY	159	137	153	178	180	161	1
OTOR VEHICLE COLLISION – FATALITIES (NON-MEDICAL)	8	5	5	7	4	6	-42



# Financial Activity

The vast majority of our budget is spent on wages and benefits. As a key deliverer of human services, the DRPS invests in its frontline patrol and investigative support teams. When compared to similar-sized police services, our cost per capita is very competitive.

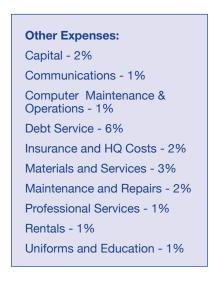
Program	2014 Budget in (000's)		2014 Actuals in (000's)		olus/Deficit	% of Total Budget
Community Policing	\$ 75,457	\$	74,767	\$	690	0.4%
Crime Management	\$ 25,677	\$	26,253	\$	(576)	-0.3%
Patrol Operations	\$ 8,853	\$	8,761	\$	92	0.1%
Operational Support	\$ 25,728	\$	25,575	\$	153	0.1%
NextGen CCP	\$ 1,073	\$	815	\$	258	0.1%
Adminstrative Support	\$ 14,422	\$	14,836	\$	(414)	-0.2%
Business Services (Includes Headquarters Shared Cost & Debt Services)	\$ 31,771	\$	30,593	\$	1,178	0.7%
Executive Branch	\$ 5,226	\$	5,356	\$	(130)	-0.1%
Police Services Board	\$ 471	\$	442	\$	29	0.0%
Capital	\$ 2,784	\$	4,714	\$	(1,930)	-1.1%
Total Gross Expenditures	\$ 191,462	\$	192,111	\$	(649)	-0.4%
Total Revenues	\$ (13,782)	\$	(14,487)	\$	705	0.4%
Net Program Costs	\$ 177,680	\$	177,624	\$	56	0.0%
Published Budget (To Balance)	\$ 177,680	\$	177,624			

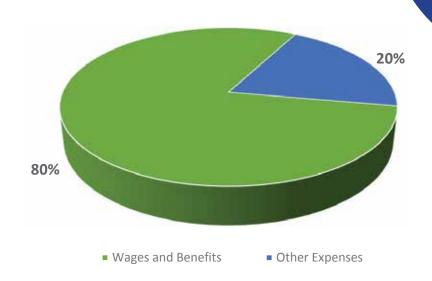
Net policing costs per capita = \$271

Net policing costs per household = \$794

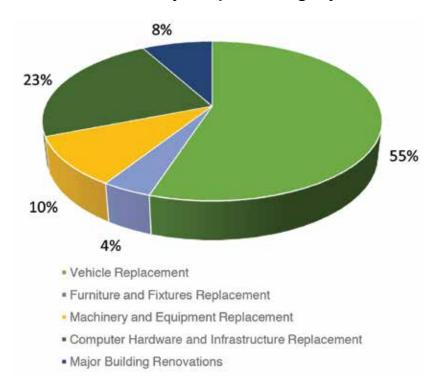
Wages and benefits of DRPS employees, both sworn and civilian, take up a significant portion of the overall budget. The other expenses include capital, insurance and HQ costs, materials and services, maintenance and repairs, communications, computer operations, professional services, rentals, uniforms and education.

# Actual Spending by Major Expense





# Capital Distribution by Major Category



# Recognition & Awards

### Service Awards

Every year, the DRPS recognizes employees who have achieved significant service milestones. In 2014, 12 members were recognized at a special ceremony. Chief Paul Martin and Police Services Board Chair Roger Anderson thanked each member for their dedicated service.

### ■■Civilian 20 Year

Denise Bennett Suzanne Newby Tammy Skinner

### ■■Civilian 30 Year

Sheri-Lee Crago (picture below) Louanne Middleton

### ■■Sworn 20 Year

Bradley Dunlop Annabelle Jarvis Gregory Kent Jaqueline Minicola

### ■■Sworn 30 Year

Jeffrey Hewett Bertram Weigel Andre Wyatt



This year, DRPS honoured its dedicated sworn and civilian members for achieving milestones in service at a special luncheon. In 2014, 56 members received their 5-year pin, 31 members received their 10-year pin and 70 members received their 15-year pin.

### Retirements

Every year, several members of our service retire after lengthy and incredibly valuable careers. Many are life-long members of the DRP family. In 2014, we said a fond farewell to 25 members who made significant contributions to the safety and security of our communities.

### **■**■Sworn

D/Sgt. JJ Allan	Cst. Reg Harmsen	Det. Mark Sheridan
S/Sgt. Steve Bell	Cst. Doug Lent	D/Sgt. Bert Weigel
D/Chief Scott Burns	Sgt. Larry Lunn	Det. Nancy Wilson
Sgt. Glen Bonathan	S/Sgt. Al Mack	
Cst. Ron Crouch	Det. Steve Mackey	■ Civilian
Det. Jack Dancey	Insp. Chris Ostler	Richard Bates
D/Cst. Dan Denyer	Sgt. Stanley Piersma	Brad Campbell
Chief Mike Ewles	Cst. Phil Ross	Cheryl Nash
DRPA VP/ Sgt. Gary Foxwell	Insp. Steve Ross	Marcia Paciga



Board Chair Roger Anderson, right, congratulates Mike Ewles on his retirement from the Service.

# Recognition & Awards

# Police Appreciation Night

The 12th Annual Police Appreciation Dinner and Awards Night (PADAN) took place at Deer Creek Golf & Convention Centre in Ajax, where members of the community came together to recognize the heroism, dedication and bravery of the men and women of the Durham Regional Police Service. The theme this year, 40 Years of Excellence, was celebrated as the Durham Regional Police Service remembered its proud history.

This year, awards were presented to:

- Retired Chief Mike Ewles, for his tireless dedication to the community. The Mike Ewles Community
  Builder Award was created to acknowledge Mike's outstanding efforts to build relationships across our
  diverse region, so the DRPS can better meet the needs of our communities.
- Constable Christian Pottle, of West Division, who responded to a report of a distraught female wanting to harm not only herself, but her son and the father of her child. The female entered her son's daycare, armed with a 12" kitchen knife and a replica handgun. Constable Pottle entered the building and was able to disarm the female before she could harm anyone inside.
- Members of the investigative teams involved in Project Spencer and Project Armstrong, dedicated to
  ending human trafficking in our region. These officers work tirelessly to not only arrest the controllers
  who put these females at risk every day, but to get the victims the help they need to turn their lives around.



Members of the PADAN Committee recognized Project Spencer and Project Armstrong at the 2014 event.

- The Project Pilot team, who spent five years bringing two murderers to justice during the investigation into the homicides of Harjinder Singh Sandhu and Puneet Singh Chhina. Involving more than 280 people, from policing and justice organizations across the country, teamwork and dedication were instrumental in the successful conclusion of this case.
- A special presentation also took place to honour CTV's
  W5 and Sandie Rinaldo, for their assistance in raising
  awareness of Internet luring during their production
  of Predators Playground. The piece is focused around
  a case in Durham that saw a local school teacher,
  arrested and charged with numerous child pornography
  offences.

Another highlight of the night was a speech from nine-year-old Victoria Broomer, a Grade 5 student at Hillsdale Public School in Oshawa. Full of energy and enthusiasm, she delivered her award-winning essay, much to the delight of the audience. When she was sworn in as Chief for a Day on Oct. 21, she received a custom-made Chief of Police uniform and toured various units across the service.









# Leaders in Community Safety



# Durham Regional Police Service ——

605 Rossland Road East, Whitby, Ontario L1N 0B2

1-888-579-1520

www.drps.ca





